## **ASSEMBLY INSTRUCTIONS**



**Grayson Accent Console** 

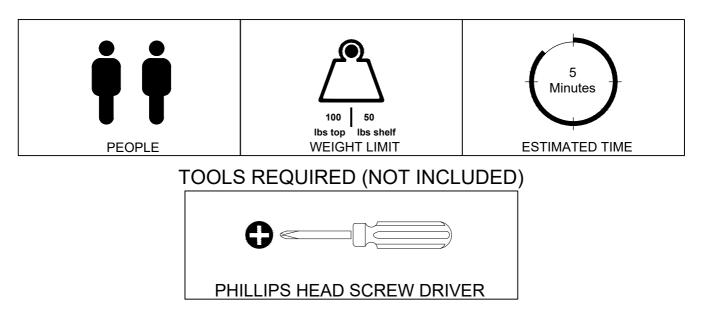


### Please read below before assembly

- Assemble the product on a flat, soft surface such as a carpet or cloth to prevent scratching the finish.
- Do not discard any content until assembly is complete to avoid accidentally discarding small parts or hardware.
- Take out all parts and hardware from box.
- Failure to follow these instructions may cause the bolts to misalign during assembly.

### **DISCLAIMERS:**

- WHEN PROPERLY ASSEMBLED, THIS ITEM IS SAFE FOR INTENDED USE. SELLER IS NOT LIABLE FOR ANY DAMAGES RESULTING FROM ITEM BEING IMPROPERLY ASSEMBLED AFTER PURCHASE.
- BOLTS MAY LOOSEN DURING NORMAL EVERYDAY USE. THEY SHOULD BE INSPECTED AT LEAST EVERY 3 MONTHS AND RE-TIGHTENED AS NEEDED TO PREVENT DAMAGE ORINJURY AND ENSURE STABILITY.



### Important safety Instructions :

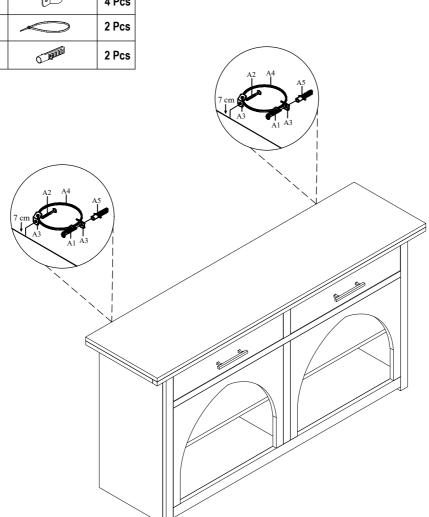
- Please carefully read all instructions before assembling.
  For your safety, assembly by two or more adults is recommended.
- Keep instructions for furniture use.

### **Pre-Assembly**

- Do not discard any cotarts until after assembly is complete to avoid accidentially discarding small parts or hardware.
- Remove all parts and hardware form box along with any plastic protective packging.

#### ANTI TIP KIT

Item	Description		QTY
A1	Screw Ø8 x 2"		2 Pcs
A2	Screw Ø8 x 3/4"	B-Mananan	2 Pcs
A3	Metal Anchor	00	4 Pcs
A4	Restrain Strap	Q	2 Pcs
A5	Fischer	C RAND	2 Pcs

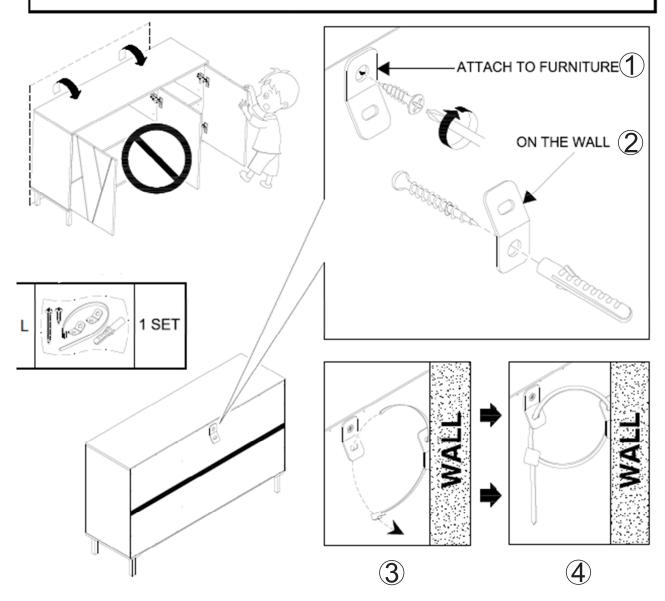


# 



# Children have died from furniture tipover. To reduce the risk of furniture tipover :

- ALWAYS install tipover restraint provided.
- NEVER put a TV on the product.
- NEVER allowed children to stand, climb, or hang on drawers, doors or shelves.
- NEVER open more than one drawer at a time.
- Place heaviest items in the lowest drawers.



## **Care & Maintenance**

## Do...



Wipe up spills immediately.



Dust and pick-up spills using a clean, non-colored, lint-free, dry cloth.



Use mild non-abrasive soap and water.

## Don't...



Do not put hot items directly on furniture surface.

Do not clean furniture with harsh cleansers or polish.

Do not place furniture in direct sunlight.

Do not place furniture near heating or cooling vents.



Do not write on furniture without a padded barrier to protect the surface.

Do not place furniture outside. For indoor use only.