# MADISON PARK®

# **ASSEMBLY INSTRUCTIONS**

**Description:Bradford Accent Bench** 

# Important safety instructions:

Please read carefully all instructions before assembling.

For your safety and ease, assembly by two or more adults is recommended. Keep instructions for future use.

Pre-assembly: • Do not discard any content until assembly is completed to avoid accidentally discarding small parts or hardware.

· Remove all parts and hardware from box along with any protective packaging.

Parts Li Item	si	Description	QTY
P1	Bench		1
P2	Left Leg	0 0 0	1
P3	Right Leg	° °	1
P4	Backrests		2
Ρ5	Pillows	$\bigcirc$	2

### Hardware List

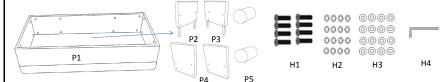
Item		QTY	
H1	Bolts φ5/16*2-3/8"		16
H2	Lock Washers φ5/16"	Ô	16
H4	Flat Washers φ5/16"	0	16
H4	Allen Wrench φ5/16"	(jerne)	1


## DISCLAIMER:

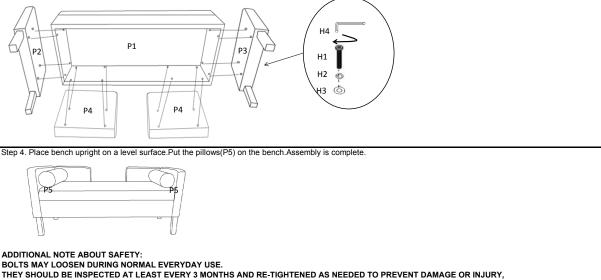
WHEN PROPERLY ASSEMBLED, THIS ITEM IS SAFE FOR INTENDED USE. SELLER IS NOT LIABLE FOR ANY DAMAGES RESULTING FROM ITEM BEING IMPROPERLY ASSEMBLED AFTER PURCHASE.

# Assembly Procedures:

Step 1.Open the carton and remove the legs, backrests and hardware from the bench.







AND ENSURE STABILITY.

Thank you for your purchase

Page 1 of 1